

16690 SW Chipola Road Blountstown, FL 32424 *phone* 850.674.4311 *fax* 850.674.3798 blountstownhealthandrehab.com



#### Residents

Clevedell M.	10/06
Doris G.	10/14
Warren K.	10/16
Thomas A.	10/18
Loretta G.	10/19
Gatha B.	10/20
Diana R.	10/25
Staff	
Dawnna K.	10/02
Elizabeth H.	10/08
Debbie W.	10/11
Connie G.	10/13
Chanley B.	10/16
Kristy E.	10/18
Danae H.	10/22
Baleigh H.	10/25
Autumn W.	10/27
Mary D.	10/28

#### Staff Anniversaries

Gloria B. CNA	2003
Albert V. LPN	2013
Krystal H. CNA	2019
Pamela B . LPN	2022
Summer J. CNA	2022

#### OCTOBER 2023

Newsletter

# RESIDENT HIGHLIGHT Celebrating Eloise G's 100th Birthday!



Eloise G. a resident of Blountstown, celebrated her 100th birthday on August 29th 2023. Eloise was born in Marianna. Her parents were Lois and Ben Eubanks. She lived in Chattahoochee, FL most of her life. She has 3 siblings, Ben Eubanks, Norma Yon (deceased) and Betty Ann Cayson, all from Blountstown.

She married Angus K .Gholson from Chattahoochee .They were married for 70 years. They have two children, Laura Smith, from Alachua, FL and Kemp Gholson of Chattahoochee, several grandchildren and great grandchildren.

Angus worked in Reservoir Management at Jim Woodruff Dam and Lake Seminole. Eloise worked as secretary at the Chattahoochee High School for many years.

Eloise was an excellent cook. She enjoyed setting a beautiful table for her family filled with delicious southern dishes of fried pork chops, rice, gravy, creamed corn, white acre peas, okra and tomatoes, coleslaw and a Lane Cake for dessert. She designed beautiful centerpieces with whatever was blooming in their yard: camellias, hydrangeas, day lilies, dogwood and ferns. Eloise received many birthday cards from family and friends. Blountstown Health and Rehab celebrated her milestone by having a 100th birthday celebration with lots of cake and ice cream. Happy 100th Birthday Eloise!!

## **Residents Rights Manage Own Affairs**

The resident has a right to manage his or her financial affairs. This includes the right to know in advance, what charges a facility may impose against a resident's personal funds.

## UPCOMING ACTIVITIES

Billy Lipford will be here for live entertainment on Oct 16th at 2:15pm

St. Mary's Church will be coming on Saturday 21st at 10:00am

Lisa Folks comes on Tuesday morning for a gospel sing a long. She also does our Bible study on Wednesdays at 2:30pm


Residents will be passing out candy to all the kids on Halloween night from 6PM-7:30PM. Please stop by so our residents can see all the cute costumes.


#### Employee of The Quarter

Congratulation to Rosa Jaramillo, our employee of the quarter. Rosa oversees our medical records department. She also schedules all appointments and transportation. She remains enthusiastic about her job duties each and every day. Keep those positive vibes coming! We are lucky to have her!!



## **Activity Photo Highlights**









Residents enjoying our new games. Whack the Mole and Hole in One. We had lots of giggles and laughs.

## **More Activity Photos**




For arts and crafts we used puzzle pieces to make their initials. They turned out really good.



### **SKILLS FAIR**

Wendy and Michelle had skills fair for our nurses and CNAs. It was fun and thought provoking for our staff, as well as a refresher for skills. Staff was divided into groups for hand on skills, story boards with tests, role playing and some videos.



### Facility updates

Our next CNA class starts on October 2nd. If you would like more information please contact Brianna at ext 100

Renovations are still ongoing. We just put a new air conditioner in our restorative dining room. Will keep you updated on our progress.

Influenza season is right around the corner. Influenza "FLU" vaccines are being offered to residents and staff. Please contact Michelle to sign-up or for further information at 850-674-4311 ext 116 or email icnurse@ blountstownhealthandrehab.com.



Grant and Thomas cooked sausage and pancakes for all staff and residents. It's always a big hit when they cook breakfast for us. Thank you Grant and Thomas!!





Blountstown Health & Rehabilitation Center

16690 SW Chipola Road Blountstown, FL 32424 *phone* 850.674.4311 *fax* 850.674.3798 blountstownhealthandrehab.com **f** Find Us On Facebook

#### Administrative Team

Administrator Grant Williams • Ext 122 administrator@blountstownhealthandrehab.com

Director of Nursing Rebecca Bailey • Ext 102 adon@blountstownhealthandrehab.com

Social Services, Admissions Tammy Godwin • Ext 103 socialservices@blountstownhealthandrehab.com

Business Office Manager Cecilia Shriver • Ext 112 businessoffice@blountstownhealthandrehab.com

West Wing Manager Kim Herring • Ext 130 riskman2@blountstownhealthandrehab.com

*East Wing Manager* Marla Sewell • Ext 104 unitmgr1@blountstownhealthandrehab.com

Dietary Manager Sarah Mabbott • Ext 106 dietary@blountstownhealthandrehab.com

Activity Director Connie Gottfreid • Ext 107 activities@blountstownhealthandrehab.com

Infection Control Nurse Michelle Thrasher • Ext 116 icnurse@blountstownhealthandrehab.com

MDS Coordinator Danae Durden • Ext 129 mds@blountstownhealthandrehab.com

Payroll, Benefits Coordinator Lydia Pfleiderer • Ext 127 pbcord@blountstownhealthandrehab.com

> Therapy Department Manager Lauren Moore • Ext 117 Imoore@adaptiverehab.com

Staff Coordinator Brianna Jacobs • Ext 100 staffcoord@blountstownhealthandrehab.com


Transportation, Medical Records Rosa Jarmillo • Ext 101 transportations@blountstownhealthandrehab.com COME JOIN US

Now Accepting Applications for most positions. Visit Our Website! Blountstownhealthandrehab.com. Excellent 401K & Benefits Call Brianna at 850-674-4311 Ext. 100 to set up an interview

### Spooktacular Halloween Mask Craft

Using a paper plate, cut out holes for the eyes and mouth. Trim off the circular edges for a unique shape. Use paint, markers, crayons, or colored pencils to decorate the front of the paper plate. You can draw a spooky face, a friendly character, or any Halloween-themed design. Use glue to attach feathers, sequins, glitter, or googly eyes to embellish your mask.

Punch a hole on each side of the mask, near the edges. Thread a piece of string or elastic cord through each hole and tie knots to secure them when you get the perfect fit. Show off your spooktacular creation to friends and family and encourage them to join in the fun!



# October – Word Search

*Find and circle the 15 words listed below. Find words straight across, up and down, and diagonally. All words are forwards reading only. No backwards. Good luck!*